
Torque key electric 3/8"



Torque key electric 3/8" for nut drivers, adjustable torque limit

- **Meets your requirements** Variably adjustable torque covers a wide range of applications.
- **Increases your efficiency** The correct torque protects material from damage and means no follow-up work.
- **Lowers your costs** The correct torque protects you from warranty claims.
- **Provides you with full protection** Each tool individually tested at 10,000 V AC and approved for 1,000 V AC.





The right torque for any application.



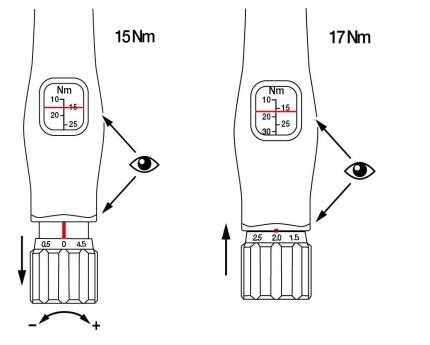
www.wiha.com

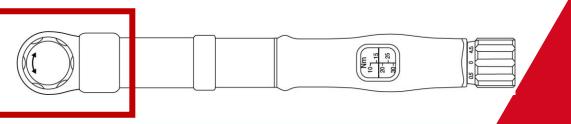
Torque range: 5 - 25 Nm. To set the appropriate torque, pull the end of the handle down and adjust the desired torque value on the wheel.

 Recommendation for calibration according to standard EN ISO 6789 after 5,000 trips or 1 year after start of use.

www.wiha.com

> The clockwise/anticlockwise rotation can be adjusted at the head of the ratchet.







wiha.com